

Product Guide

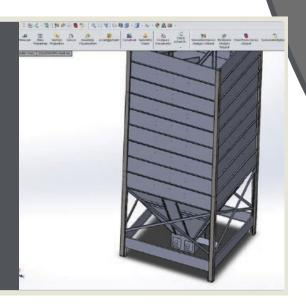




Our Services


DESIGN

Biomassa Opslag offer a wide range of modular silos designed to meet the specific requirements of biomass fuels such as wood pellet and wood chip, protecting the fuel during delivery and also protecting against condensation and fuel degradation during storage.



MANUFACTURE

All products we sell are manufactured in house in our 26,000 square foot manufacturing facility. All products are CE certified and our production facility is certified to ISO 9001 quality standard.



DELIVER

All of our products are designed to be flat packed and placed on a pallet allowing us to ship either directly or through our distributors to all corners of the globe.

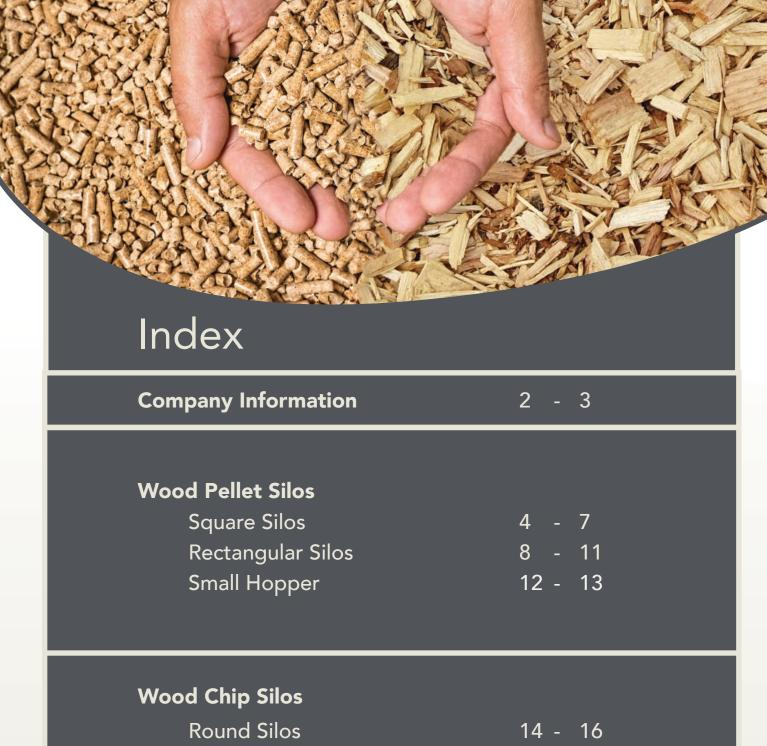














COMPANY INFORMATION

Biomass Silo Systems are a partner of Metaltech Engineering LTD, a leading steel fabrication company operating from a 26,000 square foot manufacturing facility.





Established in 2008 as a dedicated manufacturer of silos for the biomass heating industry all of our products are CE marked and manufactured to the highest possible quality standards.







All of our standard products are designed to be flat packed allowing us to export globally.



USA

Canada

United Kingdom

France Holland

Belgium Spain

The defining factor which sets us apart is the diverse range of silos which we offer our customers. From innovative, cost effective domestic silos to highly specified commercial silo offerings we can supply solutions to suit almost any site.





We take time to understand our customers particular requirements and our technical staff are always available to work with them through all stages of their projects from design right through to installation.



SQUARE FOOTPRINT GALVANISED PELLET SILOS

With standard capacities ranging from 3-20 tons our square silos provide a robust, reliable and cost effective means of storing your wood pellet fuel.

Their modular design allows them to be delivered to site, flat packed for quick and easy assembly without the need for vehicular access or lifting equipment.

Available in both indoor and outdoor models, our silos are designed to prevent condensation and moisture ingress and maintain pellet quality over the life of their use.

STANDARD FEATURES



Bulk Delivery Connections

Filling and ventilation pipework with delivery connections.

Bag Filling Panel

For bag filling and periodic cleaning and maintenance.

Inspection Windows

For checking pellet levels.

Feed Shut off Slide

To isolate feedbox during cleaning, filling and maintenance.

Manual Extraction Chute

For withdrawing pellets. Can be positioned on any side.

Dust Removal Panel

For removal of dust from silo.

Feed Outlet

Choice of standard auger or vacuum outlets.



OPTIONAL EXTRA FEATURES

Silo Base Angle

Our standard silo cone has an angle of 45° but this can be increased to 60° for both the 2.4m and 2.8m square silo ranges upon customer. A 60° angle ensures even drainage and eliminates dust separation within the silo. This means that the silo will need significantly less cleaning and maintenance over its life and is recommended for larger silos or silos which will receive a large number of deliveries per year.



Apex Roof

All outdoor silos can be supplied with an apex roof rather than the standard flat roof. As well as making your silo look nicer in an outdoor setting this type of roof is recommended in colder climates to stop snow from collecting on the roof in areas with high snow loads.



Green Coat

Our standard silos are supplied in galvanised steel, however we also offer the option of a Green PVC coated finish. This special material is designed to last for 30+ years in outdoor environments and gives the silo a more natural look, helping it to blend into its surroundings.





TECHNICAL DATA

2.0m Square Footprint Galvanised Pellet Silos

Prod Code	Description	Footprint	Height	Volume	Useful Capacity	
W322	3.0 Ton Pellet Silo	2m X 2m	2.225m	5.86m³	2.9 Tons	
W3522	3.5 Ton Pellet Silo	2m X 2m	2.425m	6.72m³	3.4 Tons	
W422	4.0 Ton Pellet Silo	2m X 2m	2.855m	8.44m³	4.5 Tons	
W522	5.0 Ton Pellet Silo	2m X 2m	3.285m	10.16m³	5.5 Tons	
W622	6.0 Ton Pellet Silo	2m X 2m	3.715m	11.88m³	6.6 Tons	
W822	8.0 Ton Pellet Silo	2m X 2m	4.575m	15.32m³	8.8 Tons	
W1022	10.0 Ton Pellet Silo	2m X 2m	5.435m	18.76m³	11.0 Tons	

2.4m Square Footprint Galvanised Pellet Silos

Prod Code	Description	Footprint	Height	Volume	Useful Capacity
W42-4	4.0 Ton Pellet Silo	2.4m X 2.4m	2.45m	8.78m³	4.1 Tons
W52-4	5.0 Ton Pellet Silo	2.4m X 2.4m	2.65m	10.02m³	4.9 Tons
W62-4	6.0 Ton Pellet Silo	2.4m X 2.4m	3.08m	12.50m³	6.5 Tons
W82-4	8.0 Ton Pellet Silo	2.4m X 2.4m	3.51m	14.98m³	8.1 Tons
W102-4	10.0 Ton Pellet Silo	2.4m X 2.4m	4.37m	19.94m³	11.35 Tons
W122-4	12.0 Ton Pellet Silo	2.4m X 2.4m	4.80m	22.42m³	12.96 Tons
W142-4	14.0 Ton Pellet Silo	2.4m X 2.4m	5.66m	27.38m³	16.18 Tons

2.8m Square Footprint Galvanised Pellet Silos

Prod Code	Description	Footprint	Height	Volume	Useful Capacity	
W62-8	6.0 Ton Pellet Silo	2.8m X 2.8m	2.64m	12.48m³	5.9 Tons	
W82-8	8.0 Ton Pellet Silo	2.8m X 2.8m	3.27m	17.54m³	9.2 Tons	
W102-8	10.0 Ton Pellet Silo	2.8m X 2.8m	3.70m	20.91m³	11.4 Tons	
W122-8	12.0 Ton Pellet Silo	2.8m X 2.8m	4.13m	24.28m³	13.6 Tons	
W142-8	14.0 Ton Pellet Silo	2.8m X 2.8m	4.56m	27.65m ³	15.8 Tons	
W162-8	16.0 Ton Pellet Silo	2.8m X 2.8m	4.99m	31.02m³	18.0 Tons	
W182-8	18.0 Ton Pellet Silo	2.8m X 2.8m	5.42m	34.39m³	20.2 Tons	
W202-8	20.0 Ton Pellet Silo	2.8m X 2.8m	5.66m	37.76m³	22.3 Tons	



OUR MODELS



W3522

3.5 Ton Capacity2.0m SquareFootprint



W62-4

6.0 Ton Capacity 2.4m Square Footprint



W82-8

8.0 Ton Capacity 2.8m Square Footprint



RECTANGULAR FOOTPRINT GALVANISED PELLET SILOS

Our rectangular pellet stores come in capacities from 6 - 20 Ton. They come with all of the same features as the square silos but allow users to benefit from increased capacity by doubling the footprint of the silo rather than increasing the height.

These silos come with two outlets as standard but we can also supply with a v-shaped base to allow users to use a third party trough auger with the silo if required.

STANDARD FEATURES



Bulk Delivery Connections

Filling and ventilation pipework with delivery connections.

Bag Filling Panels

For bag filling and periodic cleaning and maintenance.

Inspection Windows

For checking pellet levels.

Feed Shut off Slide

To isolate feedbox during cleaning, filling and maintenance.

Manual Extraction Chute

For withdrawing pellets. Can be positioned on any side.

Dust Removal Panel

For removal of dust from silo.

Feed Outlet

Choice of standard auger or vacuum outlets.

OPTIONAL EXTRA FEATURES:

- Apex Roof
- Green Coat
- V-Shaped Base



SILO BASE TYPES AND FEED OPTIONS

TYPE 1 - Double Outlet

Separate Outlets

Each feed outlet is used separately with either two auger or two vacuum feeds.





Flexi Auger System

A flexi auger can be used to pick up pellets from both feed outlets and transport to the boiler. These systems can only pick up pellets from one outlet at a time.



TYPE 2 – V Shaped Base

Trough Auger Extraction

A V-shaped base allows users to install a third party trough auger inside the silo. This is usually supplied by the boiler company.



Trough With Vacuum Outlets

Instead of an auger, an open trough can be supplied with multiple vacuum extraction points placed evenly along its length.





TECHNICAL DATA

1m x 3m/4m Rectangular Footprint Galvanised Pellet Silos


Prod Code	Description	Footprint	Height	Volume	Useful Capacity
W313	3.0 Ton Pellet Silo	1m X 3m	2.855m	5.90m3	3.5 Tons
W413	4.0 Ton Pellet Silo	1m X 3m	3.285m	7.19m3	4.3 Tons
W513	5.0 Ton Pellet Silo	1m X 3m	3.715m	8.48m3	5.2 Tons
W314	3.0 Ton Pellet Silo	1m X 4m	2.225m	5.30m3	3.2 Tons
W414	4.0 Ton Pellet Silo	1m X 4m	2.855m	7.88m3	4.9 Tons
W514	5.0 Ton Pellet Silo	1m X 4m	3.285m	9.60m3	6.0 Tons
W614	6.0 Ton Pellet Silo	1m X 4m	3.715m	11.32m3	7.1 Tons

2m x 4m Rectangular Footprint Galvanised Pellet Silos

Prod Code	Description	Footprint	Height	Volume	Useful Capacity	
W624	6.0 Ton Pellet Silo	2m X 4m	2.225m	11.72m3	5.8 Tons	
W724	7.0 Ton Pellet Silo	2m X 4m	2.425m	13.44m3	6.8 Tons	
W824	8.0 Ton Pellet Silo	2m X 4m	2.855m	16.88m3	9.0 Tons	
W1024	10.0 Ton Pellet Silo	2m X 4m	3.285m	20.32m3	11.0 Tons	
W1224	12.0 Ton Pellet Silo	2m X 4m	3.715m	23.76m3	13.2 Tons	
W1424	14.0 Ton Pellet Silo	2m X 4m	4.145m	27.20m3	15.4 Tons	
W1624	16.0 Ton Pellet Silo	2m X 4m	4.575m	30.64m3	17.6 Tons	
W2024	20.0 Ton Pellet Silo	2m X 4m	5.435m	37.52m3	22.0 Tons	



OUR MODELS



w513
5.0 Ton
Capacity
1m X 3m
Footprint



W1424

14.0 Ton Capacity 2m X 4m Footprint



DAY HOPPERS - INDOOR

These small day hoppers come in 200kg and 500kg sizes and are ideal for storing smaller quantities of pellets next to your boiler for automatic feeding where the space required to locate a bulk pellet store is not available.

Bagged pellets are manually loaded into the hoppers through the roof grate.

These hoppers are simple, cost effective and easy to assemble in approximately 15 minutes.

STANDARD FEATURES



Roof Grate

For bag filling the hopper.

Feed Outlet

Suitable for standard auger or vacuum connections.

Prod Code	Description	Footprint	Height	Volume	Useful Capacity
WS02I	200 Kg Pellet Silo	0.6m x 0.6m	1.3m	0.32m3	205 kgs
WS051	0.5 Ton Pellet Silo	1m x 1m	1.4m	0.91m3	0.59 Tons

WS05I

0.5 Ton 1m x 1m



WS021

200kg 0.6m x 0.6m




MINI HOPPERS - OUTDOOR

Our mini hoppers are designed for either indoor or outdoor use and come in 0.5 and 1.0 Ton sizes. Ideal for storing enough pellets to avoid having to constantly fill up a boilers day hopper.

Bagged pellets are loaded through a hinged lid on the roof of the hopper.

These silos can also be supplied in green coat material or with fittings to allow for bulk pellet delivery when required.

STANDARD FEATURES



Liftable lid

Waterproof hinged lid for bag filling the hopper.

Fuel Level Viewing Window For checking pellet levels.

Feed Outlet

Suitable for standard auger or vacuum connections

Prod Code	Description	Footprint	Height	Volume	Useful Capacity
WS05	0.5 Ton Pellet Silo	1m x 1m	1.50m	0.88m3	0.58 Tons
WS10	1.0 Ton Pellet Silo	1.4m x 1.4m	1.65m	1.92m3	1.24 Tons



WS05

0.5 Ton 1m x 1m



WOOD CHIP SILOS

Our standard 10,12 & 16 sided round sided wood chip silos are manufactured from galvanised steel and provide a perfect outdoor storage environment for bulky wood chip fuel. Their modular design allows them to be delivered to site flat packed for quick and easy assembly without the need for vehicular access or lifting equipment.

Standard diameters of between 3.5-6.0m are available incorporating capacities from 40 - 160m3. These silos can also be fitted with a conical base to allow them to be used with wood pellet and other bulk fuels.

STANDARD FEATURES



Vent Panels

For preventing condensation inside the silo.

Fill Openings

Removable Panel to allow the fitting of a wood chip loading auger

Inspection Window

For checking fuel levels.

Access Panel

For periodic cleaning and maintenance.

Extraction Opening

Removable panels for fitting extraction auger.



OPTIONAL EXTRA FEATURES



Fill & Vent Pipework –
Can be supplied to allow blown deliveries of wood chip or wood pellet.



Powder Coating – Silo powder coated to match its surroundings.



Conical Silo Base –45 deg conical base allows these silos to be used to store wood pellets and other bulk materials.

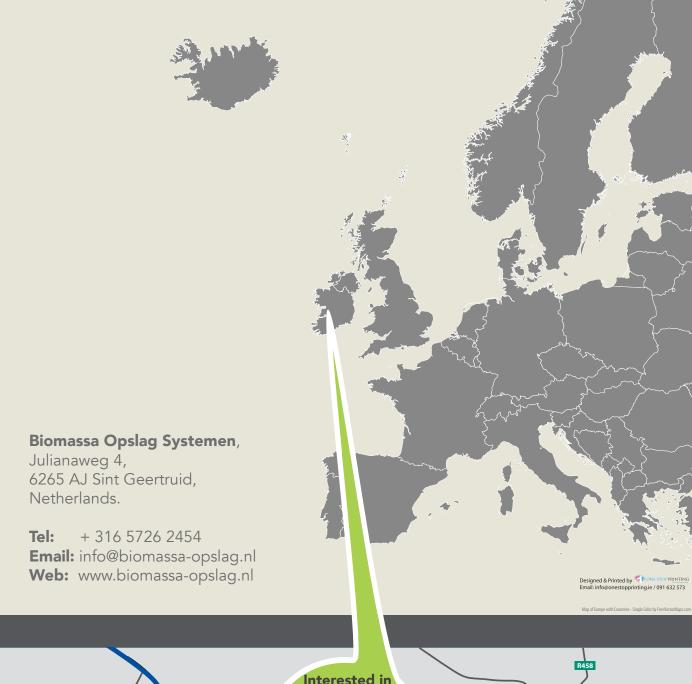


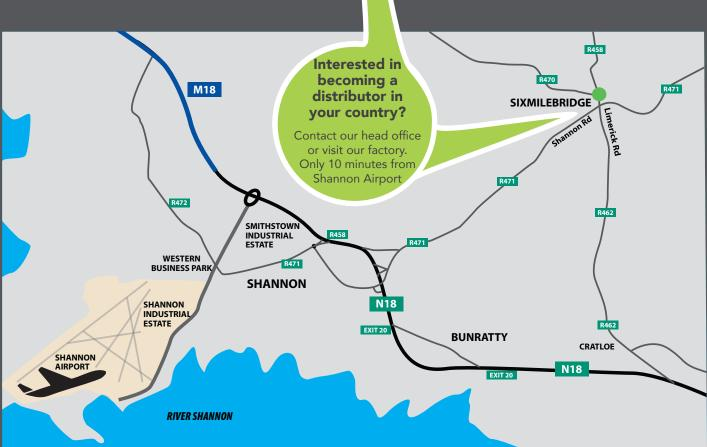
Access Ladder – Including roof access panel.



TECHNICAL DATA

TECHNICAE DAIA						
Prod Code	Description	Diameter	Height	Usable Volume	Actual Volume	
3.5m Diame	ter Wood Chip Silos – 10 Sided					
C4035	40m3 Decagonal Wood Chip Silo	3.5m	5.24m	41.35m3	48.11m3	
C5035	50m3 Decagonal Wood Chip Silo	3.5m	6.53m	53.75m3	60.52m3	
4.0m Diame	ter Wood Chip Silos – 12 Sided					
C4040	40m3 Dodecagonal Wood Chip Silo	4.0m	4.51m	43.21m3	53.30m3	
C5040	50m3 Dodecagonal Wood Chip Silo	4.0m	5.37m	54.01m3	64.11m3	
C6040	60m3 Dodecagonal Wood Chip Silo	4.0m	6.23m	64.81m3	74.91m3	
C7040	70m3 Dodecagonal Wood Chip Silo	4.0m	6.66m	70.21m3	80.31m3	
4.5m Diame	ter Wood Chip Silos – 12 Sided					
C5045	50m3 Dodecagonal Wood Chip Silo	4.5m	4.65m	54.68m3	69.06m3	
C6045	60m3 Dodecagonal Wood Chip Silo	4.5m	5.08m	61.52m3	75.90m3	
C7045	70m3 Dodecagonal Wood Chip Silo	4.5m	5.94m	75.19m3	89.57m3	
C8045	80m3 Dodecagonal Wood Chip Silo	4.5m	6.37m	82.02m3	96.40m3	
C9045	90m3 Dodecagonal Wood Chip Silo	4.5m	7.23m	95.70m3	110.07m3	
5.0m Diame	ter Wood Chip Silos – 12 Sided					
C6050	60m3 Dodecagonal Wood Chip Silo	5.0m	4.35m	59.07m3	78.79m3	
C7050	70m3 Dodecagonal Wood Chip Silo	5.0m	5.21m	75.95m3	95.67m3	
C8050	80m3 Dodecagonal Wood Chip Silo	5.0m	5.64m	84.39m3	104.11m3	
C9050	90m3 Dodecagonal Wood Chip Silo	5.0m	6.07m	92.83m3	112.55m3	
C10050	100m3 Dodecagonal Wood Chip Silo	5.0m	6.50m	101.27m3	120.99m3	
C11050	110m3 Dodecagonal Wood Chip Silo	5.0m	6.93m	109.70m3	129.43m3	
5.5m Diame	ter Wood Chip Silos – 16 Sided					
C8055	80m3 Dodecagonal Wood Chip Silo	5.5m	4.91m	81.69m3	107.94m3	
C9055	90m3 Dodecagonal Wood Chip Silo	5.5m	5.34m	91.90m3	118.15m3	
C10055	100m3 Dodecagonal Wood Chip Silo	5.5m	5.77m	102.11m3	128.36m3	
C11055	110m3 Dodecagonal Wood Chip Silo	5.5m	6.20m	112.32m3	138.57m3	
C12055	120m3 Dodecagonal Wood Chip Silo	5.5m	6.63m	122.53m3	148.78m3	
C13055	130m3 Dodecagonal Wood Chip Silo	5.5m	7.06m	132.74m3	158.99m3	
6.0m Diame	ter Wood Chip Silos – 16 Sided					
C9060	90m3 Dodecagonal Wood Chip Silo	6.0m	5.05m	97.21m3	131.30m3	
C11060	110m3 Dodecagonal Wood Chip Silo	6.0m	5.48m	109.37m3	143.45m3	
C12060	120m3 Dodecagonal Wood Chip Silo	6.0m	5.91m	121.52m3	155.60m3	
C13060	130m3 Dodecagonal Wood Chip Silo	6.0m	6.34m	133.67m3	167.75 m3	
C14060	140m3 Dodecagonal Wood Chip Silo	6.0m	6.77m	145.82m3	179.90m3	
C16060	160m3 Dodecagonal Wood Chip Silo	6.0m	7.20m	157.97m3	192.05m3	





Biomassa Opslag Systemen, Julianaweg 4, 6265 AJ Sint Geertruid, Netherlands.

+ 316 5726 2454

Email: info@biomassa-opslag.nl **Web:** www.biomassa-opslag.nl

Tel:

in_®